

Harrow & Wealdstone HEIGHTS



Located in the heart of a popular north London neighbourhood, a brand-new collection of 81 contemporary one, two and three bedroom Shared Ownership apartments at Harrow and Wealdstone Heights.


At the heart of Harrow and Wealdstone.

Perfect for commuters, the development is located just a few minutes' walk from Harrow and Wealdstone Station which is serviced by the Underground, Overground & mainline trains. Residents will benefit from easy connections into central London, with journeys to Euston taking just 12 minutes.

Nearby Kenton station provides direct links into the West End and Oxford Circus, meaning Marylebone is accessible in just 17 minutes. By car, the M1, M25, M40 and North Circular routes can be accessed in around 30 minutes. New residents can also take advantage of an exclusive car club offer, in partnership with Enterprise Cars.



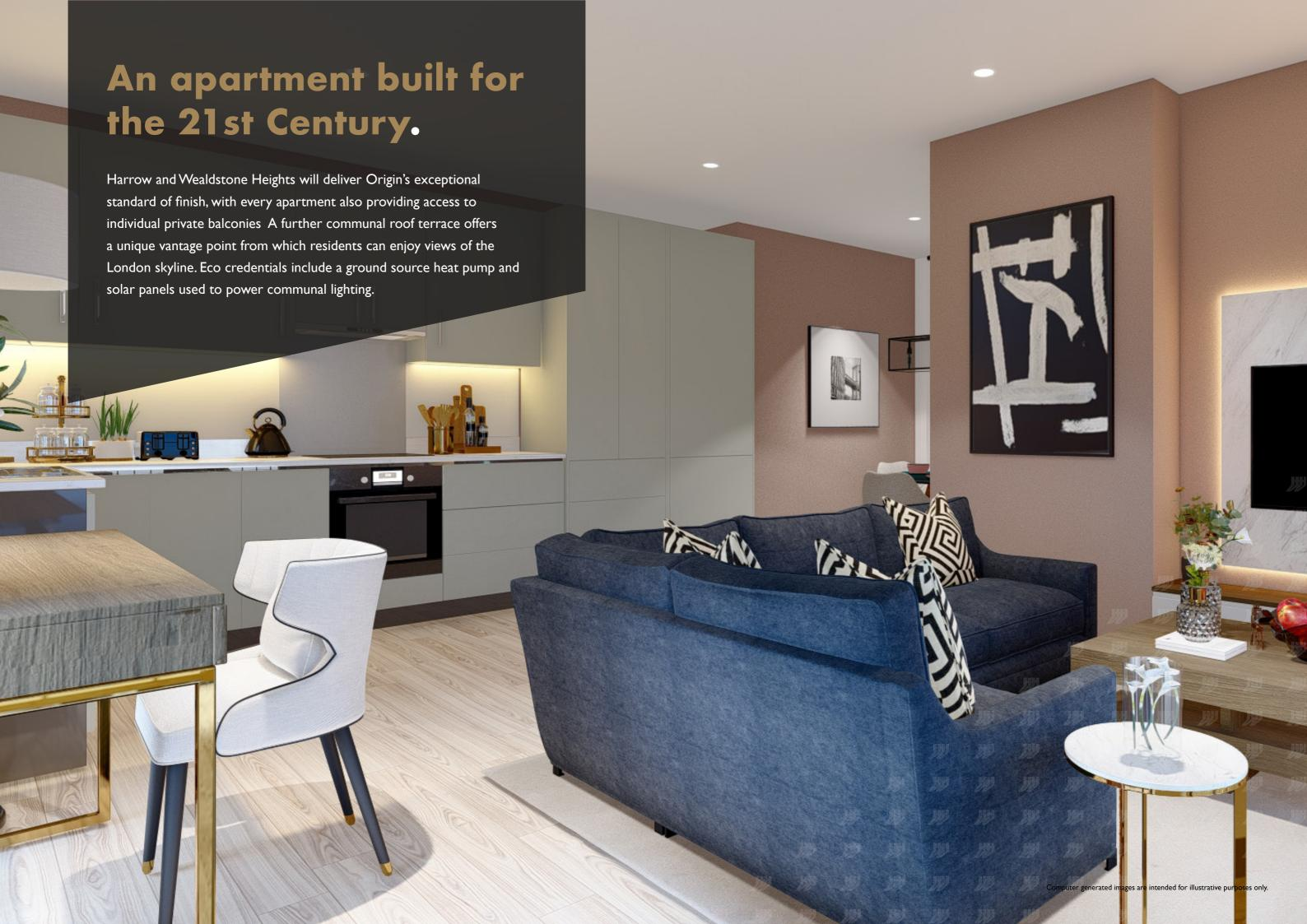




Nearby open green spaces, include Harrow Recreation Park and Kenton Recreation Ground.

Meanwhile, Harrow's buzzing local high street is just around the corner, offering a wide array of convenience stores, international eateries and independent boutiques and coffee shops. Local Ofsted Outstanding schools include Marlborough Primary school and Vaughan Primary School, as well as the renowned secondary school known as Harrow School.





Specification.

KITCHEN


- Fitted cabinets by Howdens finished in Super Matt Grey
- Grey glass effect work surfaces
- Integrated appliances:
 - Stainless steel electric oven
 - Electric ceramic Hob
 - Stainless steel-finished extractor hood
 - Fridge/Freezer
 - Integrated dishwasher

BATHROOM

- Brilliant white contemporary style sanitaryware
- Close coupled WC
- Over-bath thermostatic shower
- Staineless steel taps
- Amtico floor tiles

OTHER

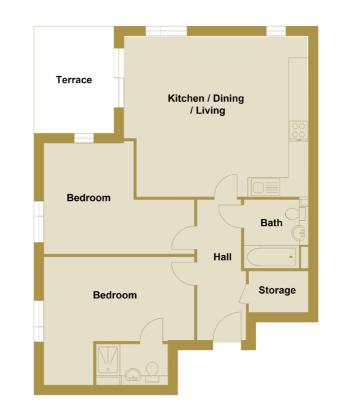
- All apartments have an individual balcony
- Worn Ash wood-effect vinyl flooring by Amtico to living/dining room, kitchen, hall and cupboards
- Twist-pile fitted carpet in Smoke Grey to bedrooms
- LED down lighters on dimmers
- White matt emulsion paint to all walls



Floor Plans.









- APARTMENTS 5|12|19|26|33|40|47|54|61|64|67|70|73|76|76|82
- 2 APARTMENTS 4|11|18|25|32|39|46|53|60|63|66|69|72|75|78|81
- **3** APARTMENTS 3|10|17|24|31|38|45|52|59|62|65|68|71|74|77|80
- 4 APARTMENTS 6|13|20|27|34|41|48|55
- 5 APARTMENTS 7|14|21|28|35|42|49|56
- 6 APARTMENTS 8|15|22|29|36|43|50|57
- 7 APARTMENTS 9|16|23|30|37|44|51|58
- *3 Bed apartments not shown above. Both 3 beds on ground floor only.

TYPE I

APARTMENTS 5|12|19|26|33|40|47|54|61|64|67|70|73|76|76|82
BLOCK B

Internal area: 50.0m² - 538.2ft²

 KITCHEN / LIVING / DINING
 7.07M X 3.93M
 23'2" X 12'9"

 BEDROOM I
 5.36M X 3.58M
 17'6" X 11'7"

2 TYPE 2

APARTMENTS 4|11|18|25|32|39|46|53|60|63|66|69|72|75|78|81
BLOCK B

Internal area: 71.5m² - 764.2ft²

 KITCHEN / LIVING / DINING
 5.66M X 4.90M
 18'6" X 16'1"

 BEDROOM I
 4.60M X 3.60M
 15'1" X 11'8"

 BEDROOM 2
 4.61M X 3.92M
 15'1" X 12'8"

3 TYPE 3

APARTMENTS 3|10|17|24|31|38|45|52|59|62|65|68|71|74|77|80
BLOCK B

Internal area: 67.0m² - 721.1ft²

 KITCHEN / LIVING / DINING
 6.50M X 5.56M
 21'3" X 18'2"

 BEDROOM I
 4.83M X 2.17M
 15'8" X 51'8"

 BEDROOM 2
 3.85M X 3.44M
 12'6" X 11'3"

Floor Plans.









4 TYPE 4

APARTMENTS 6|13|20|27|34|41|48|55

BLOCK B

Internal area: 55.0m² - 592.0ft²

 KITCHEN / LIVING / DINING
 6.25M X 4.89M
 20'5" X 16'0"

 BEDROOM I
 5.65M X 3.58M
 18'5" X 11'7"

5 TYPE 5

APARTMENTS 7|14|21|28|35|42|49|56

BLOCK B

Internal area: 78.5m² - 845.0ft²

 KITCHEN / LIVING / DINING
 6.18M × 4.51M
 20'3" × 14'8"

 BEDROOM I
 4.41M × 3.63M
 14'5" × 11'9"

 BEDROOM 2
 4.57M × 3.01M
 15'0" × 9'9"

6 TYPE 6

APARTMENTS 8|15|22|29|36|43|50|57

BLOCK B

Internal area: 78.5m² - 845.0ft²

 KITCHEN / LIVING / DINING
 6.65M X 4.39M
 21'8" X 14'4"

 BEDROOM I
 4.40M X 3.61M
 14'4" X 11'8"

 BEDROOM 2
 4.39M X 3.01M
 14'4" X 9'9"

7 TYPE 7

APARTMENTS 9|16|23|30|37|44|51|58

BLOCK B

Internal area: 51.0m² - 549.0ft²

 KITCHEN / LIVING / DINING
 6.01M X 4.39M
 19'7" X 14'4"

 BEDROOM I
 3.93M X 3.75M
 12'9" X 12'3"

Floor Plans.





8 TYPE 8

APARTMENT I

GROUND FLOOR

Internal area: III.0m² - I,195.0ft²

KITCHEN / LIVING / DINING	7.91M	Χ	6.68M	26'0"	X 21'9"
BEDROOM I	4.58M	X	2.41M	15'0"	X 7'9"
BEDROOM 2	4.58M	Χ	2.92M	15'0"	X 9'6"
BEDROOM 3	4.69M	Χ	3.02M	15'4"	X 9'9"

9 TYPE 9

APARTMENT 2

GROUND FLOOR

Internal area: 100.0m² - 1076.4ft²

KITCHEN / LIVING / DINING	7.86M	X	6.21M	25'8"	X 20'4"
BEDROOM I	3.34M	X	2.61M	11'0"	X 8'6"
BEDROOM 2	4.46M	Χ	2.74M	14'6"	X 9'0"
BEDROOM 3	5.57M	X	2.8M	18'2"	X 9'2"





Keep it connected.



0300 323 0325 originhousingsales.co.uk

Origin Housing

Origin Housing provides essential affordable housing, care and support services in North London and Herfordshire, with the aim of improving communities and the lives of customers.

What makes us distinctive?

Origin is a skilled provider of mixed tenure and mixeduse development with a strong reputation for housing support and sustainable community development. We are a successful housing association with a strict focus on North London and Hertfordshire.

For more information: Call: **0300 323 0325**

Email: sales@originhousing.co.uk Click: originhousingsales.co.uk







